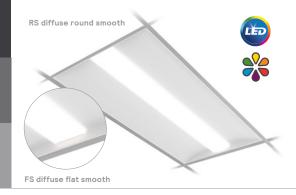
Day-Brite by Signify

Recessed

FluxGrid gen 2 2x4

2FGX up to 9000 lumens



Day-Brite / CFI FluxGrid gen 2 LED recessed luminaires offer architectural appeal with "must have" features. Two different lens styles, discrete air return, integral emergency, and access to the boards and driver from below make FluxGrid gen 2 an ideal solution for a wide range of applications. FluxGrid gen 2 offers premium quality of light with AccuRender high efficacy CRI 90+. Options include Interact, AccuRender Tunable White and new BioUp high melanopic tunable technology to enhance your daily life. FluxGrid gen 2 LED recessed includes AccuRender technology for the highest color quality at the highest efficacy.

Project:		
Location:		
Cat.No:		
Туре:		
Qty:		
Notes:		

Ordering guide

Standard configurations available with all choices, unless otherwise noted. Base configurations selections indicated by blue.

Example: 2FGXG38B840-2-RS-UNV-DIM

	Family		Air Function	Lumens (nominal delivered)	Color	ات	Center Diffuser	Voltage	Driver	Opt	tions
2	FGX	G				4					
2 2'	FGX FluxGrid		Blank Static H Air return	Base Configurations 42B 4200 Standard Configurations 20L 2000 38L 3800 43L 4300 48L 4800 54L 5400 74L 7400 85L 8500 90L 9000 Standard configuration lumen packages may be ordered in increments of 100lms from the lowest to highest lumen package	830 80 CRI, 3000K 835 80 CRI, 3500K 840 80 CRI, 4000K 850 80 CRI, 5000K 935 90 CRI, 3500K 940 90 CRI, 5000K 97W ⁴ 90 CRI, 2700K thru 6500K 810 ⁴ 90 CRI, 2700K thru 5000K	4 4	FS Diffuse flat smooth RS Diffuse round smooth F Diffuse flat ribbed R Diffuse round ribbed	UNV Universal voltage 120-277V 347 347V	DIM¹ Step dimm to 3C input powe XDIM 930 Mark phas dimm LDE¹ Lutrc LDE¹ dimm DALI DALI	F2/E F2/E F2/E F2/E F2/E GLR BSL1 BSL1 BSL1 BSL1 GTD. GTD. GTD.	leads include hot, neutral, ground; Flex 2: 2 leads, Dim +/Dim - 3/8" single flex, 18 gauge 6' for dimmable luminaires; 5 leads include hot, neutral, ground, Dim + / Dim - 3/8" single flex, 18 gauge 6' for dimmable and emergency luminaires; 6 leads include 2 hot, neutral, ground, Dim + / Dim - 3/8" single flex, 18 gauge 6' for dimmable and emergency luminaires; 6 leads include 2 hot, neutral, ground, Dim + / Dim - Fusing, fast blow Bodine 10W self-testing battery pack 6LST ⁴ Bodine 6W self-testing battery pack C Quick driver disconnect C C Chicago Plenum rated 003.8.7 UL924 listed sensor bypass relay, factory installed between driver & sensor UL924 listed Bodine GTD factory installed on driver input 0/SNSR ^{4.8.9} /UL924 listed Bodine GTD factory installed between driver and sensor Interact wireless sensor with integral daylight & occupancy sensing, advanced grouping with dwell time Interact RF sensor for wireless connectivity only, no sensing Interact Pro wireless sensor with occupancy, daylight, and environmental sensing capabilities Antimicrobial finish

- Integral controls options dimmable to 1% via wireless wall switch. Non-controls options are 0-10v dimmable to 1% for Standard configurations, and to 10% for Base configurations.
- Specify only with -DIM driver option.
- ER100 option not available with Bodine EM battery packs.
- Not available with 347V.
- Option is qualified as Engineered-to-Order (ETO) ready. Lead times and minimum order quantities may vary, please consult factory
- Must be installed in conjunction with a UL1008 device.
- Must be ordered with an integral sensing option.
- Must order IRT9015 Interact commissioning remote with each system order.
- 9 XDIM requires 120V
- 10 XDIM max lumen output 54L. <43L requires ELV dimmer; >43L requires Triac dimmer
- 11 Failure to properly select the "BAC" suffix could result in you receiving product that is not BAA compliant product with no recourse for an RMA or refund. This BAC designation $% \left(1\right) =\left(1\right) \left(1\right) \left($ hereunder does not address (i) the applicability of, or availability of a waiver under, the Trade Agreements Act, or (ii) the "Buy America" domestic content requirements imposed on states, localities, and other non-federal entities as a condition of receiving funds administered by the Department of Transportation or other federal agencies
- 12 Consult Signify to confirm whether specific accessories are BAA-compliant.
- 13 Flex with dimming not available with Interact sensors.
- 14 Tunable White and BioUp options are available with Interact scalable wireless or with 2ch 0-10V or DALI-2 wired drivers. 9TW lumen range 20L-48L. BIO lumen range 20L-45L.

Accessories¹² (order separately)

- FSF24 2'x4' surface mount field installation kit (field assembled)
- FMA24 2'x4' "F" mounting frame for NEMA "F" ceiling
- FSK24 2'x4' surface mount field installation kit (factory welded seams)

Replacement Lens (order separately)

- FGXRS4L FGX 4' round smooth replacement lens
- FGXR4L FGX 4' round ribbed replacement lens
- FGXFS4L FGX 4' flat smooth replacement lens
- FGXF4L FGX 4' flat ribbed replacement lens
- FGXHFS4L FGX 4' air return flat smooth replacement lens
- FGXHF4L FGX 4' air return flat ribbed replacement lens
- FGXHRS4L FGX 4' air return round smooth replacement lens
- FGXHR4L FGX 4' air return round ribbed replacement lens
- FGXCFS4L FGX 4' controls flat smooth replacement lens • FGXCF4L - FGX 4' controls flat ribbed replacement lens
- FGXCRS4L FGX 4' controls round smooth replacement lens
- FGXCR4L FGX 4' controls round ribbed replacement lens

SWZCS accessories (order separately)

• IRT9015 - handheld remote for grouping and configuration (at least one remote required for any SWZCS installation).









up to 9000 lumens

Application

- 3-1/8" deep low profile configuration provides minimal penetration into the plenum space.
- Acrylic diffusers available in round and flat smooth configurations which provides even illumination with comfortable appeal.
- Standard and base configurations available in multiple lumen packages to suit the needs of various applications.
- Lambertian distribution creates uniform horizontal and vertical illuminance on the work plane and reduces scalloping on the walls.
- CRI 80 minimum color rendering with balanced spectrum.
- LEDs coupled with standard dimming provide prolonged lumen maintenance. Optional integral sensors contribute further to LED lumen maintenance
- Designed for use with standard Grid (NEMA "G") or Narrow Grid (NEMA "NFG") ceiling T-bars. Drywall or plaster requirements can be accommodated by using an FMA24 "F" mounting frame (sold separately).
- Continuous row mounting is possible with a 1" gap between fixtures accommodated by others.

General notes

- · All options are factory installed.
- · All accessories are field installed.
- Many luminaire components, such as reflectors, refractors, lenses, sockets, lampholders, and LEDs are made from various types of plastics which can be adversely affected by airborne contaminants. If sulfur based chemicals, pertroleum based products, cleaning solutions, or other contaminants are expected in the intended area of use, consult factory for compatibility.

Enclosure

- Opal acrylic diffuser provides visually comfortable lumenance without compromise to luminaire efficacy.
- Diffuser requires no frames or fasteners and can be easily removed from below.

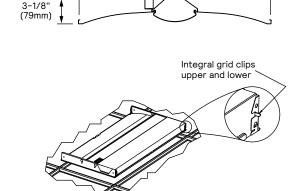
Construction/Finish

- Uncomplicated design is 3-1/8" deep with minimal material overlap creating several benefits:
- Less material required
- Less packaging required
- Reduced weight for ease of handling and transit
- Less energy required for construction and assembly
- More luminaires can be shipped per truck to reduce fuel consumption
- Metal side covers are die formed with a conical shape to enhance light distribution and visual aesthetic.
- Luminaire finish is matte white polyester powder coat for high quality, durable finish.
- T-bar grid clips are integral to the body.
- Air return option provides air flow through architectural forms located at each end of the lens. Air passes through these forms and through the end plates of the luminaire. A cover plate is provided to control air flow through the luminaire, or make it static as required.
- Integral controls options include sensor mounted architectural form at one end of the lens.
- Bodine BSL10LST and BSL6LST options require the emergency battery pack be installed with a top side cover. Access from above.
- To estimate lumen output in emergency mode, multiply emergency pack wattage by efficacy, then by 1.10.

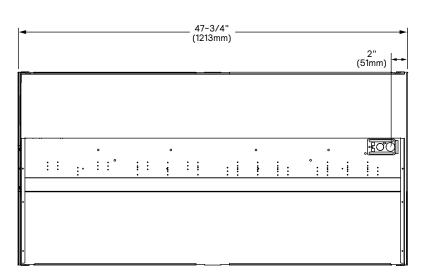
Electrical

- Integral sensor options for occupancy sensing and/or daylight harvesting are available for additional energy savings with no reduction of life or increase in installation labor.
- Standard configurations provide up to 146 lumens per watt and are available with multiple lumen packages and 3000, 3500, 4000, and 5000K color temperatures.
- Base configuration provides up to 141 lumens per watt and are available in 4200 lumen flux and 3500K and 4000K color temperatures.
- LED boards are accessible from below by removal of the lens.
- LED driver is accessible from below by removal of the lens and integral wireway cover.
- Other driver options including step dimming (SDIM, 100%/40%), DALI, phase dimming (XDIM), and Lutron are available.
- 5 year manufacturer's limited warranty.
 Visit signify.com/warranties for complete warranty information.
- TM-21 predicted L70 lumen maintenance up >100,000 hours.
- cETLus listed to UL and CSA standards, suitable for damp locations.
- · Base and Standard configurations are IC rated.

Dimensions



23-3/4" (603mm)



up to 9000 lumens

Wireless Controls Options Emergency Options (ER100)

- Power Sensing (Factory default) Recommended UL924 option requires unswitched power sense line, absence of voltage on the normal circuit triggers luminaire to 100% output
- Power Interruption Detection (Field option) Detects AC power interruption >30ms triggers 90 minute emergency mode with luminaire at 100% output



Interact - a scalable sensor

- SWZCS is a connected sensor with integral occupancy and daylight sensing and supports wireless mesh connectivity.
- The sensor works in the Foundation mode (similar to SpaceWise) when configured without a gateway or in an Interact Pro Advanced or Enterprise mode if a compatible gateway is used.
- Interact includes an App, a portal and a broad portfolio of wireless luminaires, lamps and retrofit kits all working on the same system.
- Startup is implemented via Interact Pro App (Android or iPhone) & BlueTooth connectivity.
 The App provides flexibility to choose between a gateway or non gateway mode for setup.
- Setup with the gateway requires wired internet access to the gateway. It is possible to add a gateway at a later point.
- Prepare project configuration steps remotely and use IRT9015 remote onsite to identify and group devices together.

- · Compatible with:
- SWS200 wireless scene switch
- Battery powered IP42 presence sensor OCC sensor IA CM WH 10/1
- Battery powered IP42 presence & daylight sensor OCC-DL sensor IA CM IP42 WH
- LCN3110: Battery powered IP65 presence sensor, OCC sensor IA CM IP65WH
- -LCN3120: Battery powered IP65 presence & daylight sensor, OCC-DL sensor IA CM IP65 WH
- For more information on Interact Pro visit: www.interact-lighting.com/ interactproscalablesystem

Radio only sensor (RADIO)

- Integral RADIO only sensor simply enables wireless mesh connectivity to the luminaire without any occupancy or daylight sensing.
- Ideal for applications where sensing functionality is managed by other Interact devices and the luminaire only needs to have wireless connectivity.
- Interact Pro includes an App, a portal and a broad portfolio of wireless luminaires, lamps and retrofit kits all working on the same system.
- Startup is implemented via Interact Pro App (Android or iPhone) & Bluetooth connectivity.
 The App provides flexibility to choose between a gateway or non-gateway mode for setup.
- Setup with the gateway requires wired internet access to the gateway. It is possible to add a gateway at a later point.
- Prepare project configuration steps remotely, identify and group devices together onsite.
- Compatible with UID8451/10 wireless dimmer switch, SWS200 wireless scene switch, wireless Occ sensor (OCC SENSOR IA CM IP42 WH 10/1) and wireless Day/Occ sensor (OCC MULTI SENSOR IA CM WH 10/1).
- For more information on Interact Pro visit: www.interact-lighting.com/ interactproscalablesystem

Interact scalable sensor bundles for Enterprise tier

- IAOSB option in addition to occupancy and daylight sensing supports advanced IoT capabilities such as people estimation analysis, desk level temperature & humidity sensing, noise classification, and BLE beacon.
- Compatible with SWS200 wireless sscene switch and Interact Ready wireless battery powered sensors.
- Use Interact software and insights to increase building efficiency, achieve building wide integration and optimize space through occupancy analytics.
- Requires compatible Gateway and internet connectivity for commissioning.
- For more information, visit: www.interact-lighting.com/office or www.usa.lighting.philips.com/systems/system-areas/offices

Tunable White & BioUp:

- Tunable White & BioUp options are available with Interact Pro wireless or with 2ch 0-10V or DALI-2 (DT6 or DT8) wired drivers. (extended lead times may apply).
- Signify tunable white solutions are designed to help maximize the influence of lighting on your daily life.
- Dynamic behaviors via scheduled lighting recipes mimicking daylight patterns or supporting biorhythms.
- Scene setting via lighting pre-sets based on various combinations of lighting color temperature and intensity.

Interact supported sensor option codes across Genlyte product lines

	Evokit	Day-Brite	Ledalite	Lightolier
ZigBee + Bluetooth + Sensing	SWZCS	SWZCS	CS	SBA accessory (external)
ZigBee + Bluetooth	RADIO	RADIO	RA	RA
ZigBee + Bluetooth + Sensing + Environmental data	IAOSB	IAOSB	SB	SB
ZigBee + Highbay + Sensing	-	SWZCSH	-	-

up to 9000 lumens

interact

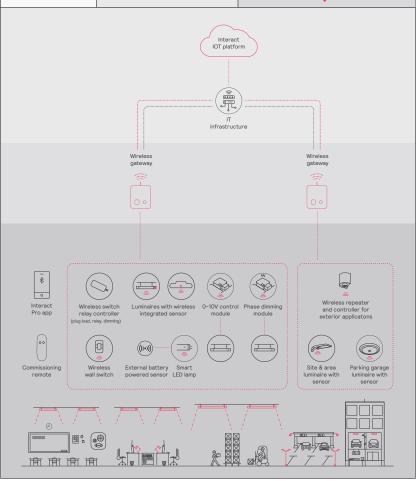
Interact				
		Standalone	Gateway	Gateway + IoT
Dimming, grouping, and zoning		~	✓	~
Bluetooth and ZigBee enabled		~	✓	~
Motion sensing and daylight harvesting		~	✓	~
Integration with 0-10V and phase dimming fixtures		~	✓	~
Code compliance	~	✓	~	
Granular dimming and dwell time		~	✓	~
Correlated color temperature (CCT) tuning by switch	New	~	✓	~
Support for sensor-based Tunable White luminaires	New	~	✓	~
Energy reporting and monitoring			✓	~
Scheduling			✓	~
Demand response			✓	~
BMS integration (BACnet)				~
Floor plan visualization				~
IoT sensors for wellness				✓
IoT Apps for productivity				✓

Currently supported maximum system size

To be able to design the lighting system correctly for the customer, it is important to know the prime characteristics of the system, its possibilities and limitations.

Unlimited
200 per network
150
150
64
50
30
50

Group level	
Recommended number of lights	40 (maximum 150)
Number of ZGP devices	5
Number of scenes	16



dillatin

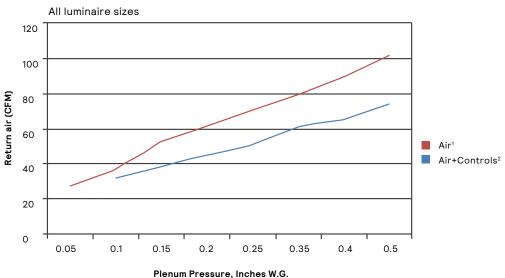
up to 9000 lumens

Air return option



Allows air to flow through vents in the architectural forms located at both ends of the lens. Air blades are provided on each end of the luminaire to control air flow to the plenum.

Return air data



Return air - noise criteria

All luminaire sizes

	СГМ								
Mode		27	37	53	62	71	80	90	102
Air ¹	NC (dB)	<15	24	25	29	33	35	38	40

		CFM									
Mode			31	38	45	51	61	65	74		
Air+Controls ²	NC (dB)		<15	19	21	25	28	30	34		

^{1.} Air-only option includes air return forms and pattern control blades on both ends of luminaire.

 ^{2.} Air +Controls includes the air return form and pattern control blade on one end of the luminaire.
 Control form on the other with matching width.

up to 9000 lumens

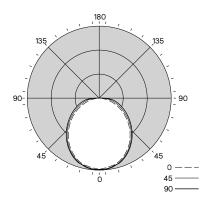
Photometry

	Nominal C	RI &CCT	С	RI 80, 3000	К	С	RI 80, 3500	K	CRI 80, 4000K		К	CRI 80, 5000K		
	Nominal Lumen Package (Im)	Watts	Flux (lm)	Efficacy (LPW)	UGR	Flux (lm)	Efficacy (LPW)	UGR	Flux (Im)	Efficacy (LPW)	UGR	Flux (lm)	Efficacy (LPW)	UGR
2FGXG20LXXX-4-RS	2000	14.0	1,900	137.0	18.0	2,002	144.0	17.9	2,036	146.0	18.8	2,036	146.0	18.6
2FGXG38LXXX-4-RS	3800	27.0	3,564	132.0	20.0	3,756	139.0	20.1	3,820	141.0	21.0	3,820	141.0	20.8
2FGXG42BXXX-4-RS	4200	30.0	3,941	131.0	20.3	4,153	138.0	20.5	4,223	141.0	21.3	4,223	141.0	21.1
2FGXG43LXXX-4-RS	4300	31.0	4,051	129.0	20.4	4,269	136.0	20.5	4,341	139.0	21.4	4,341	139.0	21.2
2FGXG48LXXX-4-RS	4800	36.0	4,538	127.0	20.8	4,782	134.0	20.9	4,863	137.0	21.8	4,863	137.0	21.6
2FGXG54LXXX-4-RS	5400	41.0	5,086	125.0	21.2	5,359	132.0	21.3	5,450	134.0	22.2	5,450	134.0	22.0
2FGXG74LXXX-4-RS	7400	56.0	7,178	129.0	22.3	7,564	136.0	22.4	7,692	138.0	23.4	7,692	138.0	23.2
2FGXG85LXXX-4-RS	8500	63.0	8,000	127.0	22.7	8,437	134.0	22.9	8,580	136.0	23.8	8,580	136.0	23.6
2FGXG90LXXX-4-RS	9000	67.0	8,471	126.0	22.9	8,926	133.0	23.1	9,074	135.0	24.0	9,078	135.0	23.8

	Nominal C	CRI &CCT	С	RI 90, 3500	K	CRI 90, 4000K			CRI 90, 5000K			
	Nominal Lumen Package (lm)	Watts	Flux (lm)	Efficacy (LPW)	UGR	Flux (lm)	Efficacy (LPW)	UGR	Flux (lm)	Efficacy (LPW)	UGR	
2FGXG20LXXX-4-RS	2000	14.0	1,868	134.0	17.9	1,937	139.0	18.4	1,922	138.0	18.4	
2FGXG38LXXX-4-RS	3800	27.0	3,504	130.0	20.5	3,634	135.0	20.6	3,606	134.0	20.6	
2FGXG42BXXX-4-RS	4200	30.0	3,875	129.0	20.8	4,018	134.0	20.9	3,987	133.0	20.9	
2FGXG43LXXX-4-RS	4300	31.0	3,983	127.0	20.9	4,130	132.0	21.0	4,099	131.0	21.0	
2FGXG48LXXX-4-RS	4800	36.0	4,462	125.0	21.3	4,627	130.0	21.4	4,591	129.0	21.4	
2FGXG54LXXX-4-RS	5400	41.0	5,000	123.0	21.7	5,185	128.0	21.8	5,146	127.0	21.8	
2FGXG74LXXX-4-RS	7400	56.0	7,057	126.0	22.9	7,319	131.0	23.0	7,263	130.0	23.0	
2FGXG85LXXX-4-RS	8500	63.0	7,872	125.0	23.3	8,163	130.0	23.4	8,101	129.0	23.4	
2FGXG90LXXX-4-RS	9000	67.0	8,328	124.0	23.5	8,637	129.0	23.6	8,571	128.0	23.6	

2FGXG42B840-4-RS-UNV

Luminaire Lumens	4223
Luminaire Efficacy Rating (LER)	141
Total Luminaire Watts	30.0
Spacing Criterion (0-180)	1.24



Cand	Candela Distribution											
	0	22.5	45	67.5	90	Lumens						
0	1487	1487	1487	1487	1487							
5	1461	1475	1482	1487	1492	141						
15	1406	1420	1428	1427	1428	401						
25	1280	1296	1307	1318	1323	601						
35	1105	1117	1135	1150	1156	709						
45	895	910	935	955	966	720						
55	670	686	720	753	763	643						
65	444	465	514	558	573	507						
75	225	260	330	385	404	342						
85	47	93	161	208	227	156						
90	3	8	34	53	60							

Zonal Lumen Summary						
Zone	Lumens	%Fixture	%Lamp			
0-30	1143	27.1%	27.1%			
0-40	1852	43.8%	43.8%			
0-60	3215	76.1%	76.1%			
0-90	4219	99.9%	99.9%			
0-180	4223	100.0%	100.0%			

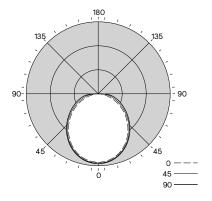
Avg. Luminance (cd/m²)					
	0	90	180		
0	2126	2126	2126		
5	2096	2126	2142		
15	2081	2114	2114		
25	2020	2062	2086		
35	1928	1982	2018		
45	1810	1890	1952		
55	1669	1796	1902		
65	1501	1737	1938		
75	1245	1821	2230		
85	765	2645	3725		

Coeffic	Coefficients of Utilization %										
Pc		8	0			70			50		0
Pw	70	50	30	10	70	50	30	50	30	10	0
RCR											
0	119	119	119	119	116	116	116	111	111	111	100
1	108	103	98	94	105	100	96	96	93	89	82
2	98	89	82	76	95	87	81	84	78	73	68
3	89	78	70	63	87	77	69	74	67	61	57
4	82	69	60	53	79	68	59	65	58	52	49
5	75	62	53	46	73	61	52	59	51	45	42
6	69	56	47	40	67	55	46	53	45	40	37
7	64	51	42	35	63	50	41	48	41	35	32
8	60	46	38	32	58	45	37	44	37	31	29
9	56	42	34	29	55	42	34	41	33	28	26
10	53	39	31	26	51	39	31	38	31	26	24

up to 9000 lumens

2FGXG43L840-4-RS-UNV

Luminaire Lumens	4341
Luminaire Efficacy Rating (LER)	139
Total Luminaire Watts	31.3
Spacing Criterion (0-180)	1.24



Cand	Flux					
	0	22.5	45	67.5	90	Lumens
0	1539	1539	1539	1539	1539	
5	1512	1526	1532	1539	1544	145
15	1446	1460	1468	1476	1481	414
25	1316	1330	1341	1353	1358	617
35	1134	1148	1167	1183	1190	728
45	918	934	961	983	990	739
55	688	706	739	772	783	661
65	456	478	527	573	588	521
75	232	267	338	396	415	351
85	48	96	166	216	234	161
90	2	8	35	57	63	

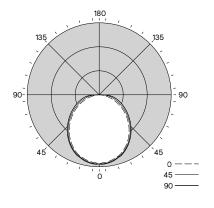
Zonal Lumen Summary						
Zone	Lumens	%Fixture	%Lamp			
0-30	1176	27.1%	27.1%			
0-40	1905	43.9%	43.9%			
0-60	3304	76.1%	76.1%			
0-90	4337	99.9%	99.9%			
0-180	4341	100.0%	100.0%			

Avg. Luminance (cd/m²)							
	0	90	180				
0	2201	2201	2201				
5	2169	2199	2215				
15	2139	2173	2192				
25	2076	2116	2143				
35	1979	2036	2076				
45	1857	1942	2002				
55	1715	1843	1952				
65	1543	1782	1989				
75	1280	1867	2292				
85	793	2728	3841				

Coefficients of Utilization %											
Pc		8	0			70			50		0
Pw	70	50	30	10	70	50	30	50	30	10	0
RCR											
0	119	119	119	119	116	116	116	111	111	111	100
1	108	103	98	94	105	100	96	96	93	89	82
2	98	89	82	76	95	87	81	84	78	73	68
3	89	78	70	63	87	77	69	74	67	61	57
4	82	69	60	53	79	68	59	65	58	52	49
5	75	62	53	46	73	61	52	59	51	45	42
6	69	56	47	40	67	55	46	53	45	40	37
7	64	51	42	36	63	50	41	48	41	35	33
8	60	46	38	32	58	46	37	44	37	31	29
9	56	42	34	29	55	42	34	41	33	28	26
10	53	39	31	26	51	39	31	38	31	26	24

2FGXG54L840-4-RS-UNV

Luminaire Lumens	5450
Luminaire Efficacy Rating (LER)	134
Total Luminaire Watts	40.6
Spacing Criterion (0-180)	1.24



Cand	Flux					
	0	22.5	45	67.5	90	Lumens
0	1920	1920	1920	1920	1920	
5	1885	1903	1911	1919	1926	181
15	1803	1821	1830	1841	1847	517
25	1654	1670	1685	1699	1707	775
35	1425	1442	1465	1485	1495	915
45	1154	1174	1207	1233	1245	928
55	865	888	929	969	985	830
65	574	601	662	720	740	654
75	291	335	426	498	522	441
85	60	119	208	270	295	202
90	3	10	44	71	80	

Zonal Lumen Summary						
Zone	Lumens	%Fixture	%Lamp			
0-30	1473	27.0%	27.0%			
0-40	2388	43.8%	43.8%			
0-60	4147	76.1%	76.1%			
0-90	5444	99.9%	99.9%			
0-180	5450	100.0%	100.0%			

Avg. Luminance (cd/m²)							
	0	90	180				
0	2745	2745	2745				
5	2705	2742	2764				
15	2668	2709	2734				
25	2609	2658	2693				
35	2486	2557	2609				
45	2334	2440	2518				
55	2155	2316	2456				
65	1940	2240	2504				
75	1609	2353	2884				
85	983	3414	4833				

Coefficients of Utilization %											
Pc	80				70			50			0
Pw	70	50	30	10	70	50	30	50	30	10	0
RCR											
0	119	119	119	119	116	116	116	111	111	111	100
1	108	103	98	94	105	100	96	96	93	89	82
2	98	89	82	76	95	87	81	84	78	73	68
3	89	78	70	63	87	77	69	74	67	61	57
4	82	69	60	53	79	68	59	65	58	52	48
5	75	62	53	46	73	61	52	59	51	45	42
6	69	56	47	40	67	55	46	53	45	40	37
7	64	51	42	35	63	50	41	48	41	35	32
8	60	46	38	32	58	45	37	44	37	31	29
9	56	42	34	29	55	42	34	41	33	28	26
10	52	39	31	26	51	39	31	38	31	26	24



© 2023 Signify Holding. All rights reserved. The information provided herein is subject to change, without notice. Signify does not give any representation or warranty as to the accuracy or completeness of the information included herein and shall not be liable for any action in reliance thereon. The information presented in this document is not intended as any commercial offer and does not form part of any quotation or contract, unless otherwise agreed by Signify.

Signify North America Corporation 400 Crossing Blvd, Suite 600 Bridgewater, NJ 08807 Telephone 800-555-0050 Signify Canada Ltd. 281 Hillmount Road, Markham, ON, Canada L6C 2S3 Telephone 800-668-9008

All trademarks are owned by Signify Holding or their respective owners.